

MBRF16100CT

Technical Data Data Sheet N0846, Rev. A

RoHS

MBRF16100CT SCHOTTKY RECTIFIER



Features

- 150°C T_J operation •
- Center tap configuration
- Low forward voltage drop
- High purity, high temperature epoxy encapsulation for enhanced mechanical strength and moisture resistance
- High frequency operation
- Guard ring for enhanced ruggedness and long term ٠ reliability
- This is a Pb Free Device .
- All SMC parts are traceable to the wafer lot
- Additional testing can be offered upon request

Applications

- Switching power supply
- Converters
- **Free-Wheeling diodes**
- **Reverse battery protection**

Maximum Ratings:

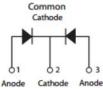
Characteristics	Symbol	Condition	Max.	Units
Peak Repetitive Reverse Voltage Working Peak Reverse Voltage	V _{RRM} V _{RWM}	-	200	V
DC Blocking Voltage	V _R	50% duty cycle @Tc=133°C, rectangular	8(Per Leg)	
Average Rectified Forward Current	I _{F (AV)}	wave form	16(Per Device)	A
Peak One Cycle Non-Repetitive Surge Current(Per Leg)	I _{FSM}	8.3ms, Half Sine pulse	180	А

Electrical Characteristics:

Characteristics	Symbol	Condition	Тур.	Max.	Units
Forward Voltage Drop	V _{F1}	@ 8 A, Pulse, T _J = 25 °C	0.74	0.78	V
(Per Leg)*		@ 16 A, Pulse, TJ = 25 °C	0.80	0.85	v
	V _{F2}	@ 8 A, Pulse, T _J = 125 °C	0.60	0.64	V
		@ 16 A, Pulse, TJ = 125 °C	0.67	0.69	v
Reverse Current at DC condition	I _{R1}	$@V_R$ = rated $V_{R_i}T_J$ = 25 °C	0.006	1.0	mA
(Per Leg)*	I _{R2}	@V _R = rated V _R , T _J = 125 °C	1	5.0	mA
Junction Capacitance(Per Leg)	Ст	@V _R = 5V, T _C = 25 °C, f _{SIG} = 1MHz	300	400	pF
Series Inductance(Per Leg)	Ls	Measured lead to lead 5 mm from package body	8.0	-	nH
Voltage Rate of Change	dv/dt	-	-	10,000	V/μs
RSM Isolation Voltage (t = 1.0 second, R. H. < =30%, $T_A = 25 \text{ °C}$)	V _{ISO}	Clip mounting, the epoxy body away from the heatsink edge by more than 0.110" along the lead direction.	-	4500	V
		Clip mounting, the epoxy body is inside the heatsink.	-	3500	

- China Germany Korea Singapore United States •
- http://www.smc-diodes.com sales@ smc-diodes.com •

Circuit Diagram





MBRF16100CT

Technical Data

Technical Data Data Sheet N0846, Rev. A			RoHS	P 0
	Screw mounting, the epoxy body is inside the heatsink.	-	1500	

* Pulse width < 300 µs, duty cycle < 2%

Thermal-Mechanical Specifications:

Characteristics	Symbol	Condition	Specification	Units
Junction Temperature	TJ	-	-55 to +150	°C
Storage Temperature	T _{stg}	-	-55 to +150	°C
Typical Thermal Resistance Junction to Case(Per Leg)	$R_{ ext{ heta}JC}$	DC operation	3.5	°C/W
Approximate Weight	wt	-	2	g

Ratings and Characteristics Curves

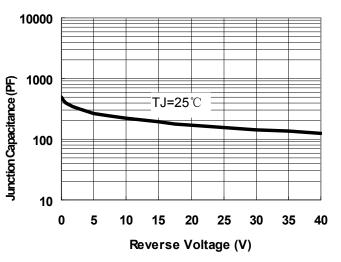


Fig.1-Typical Junction Capacitance

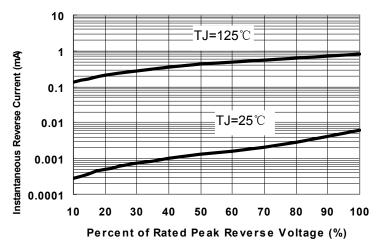


Fig.2-Typical Reverse Characteristics

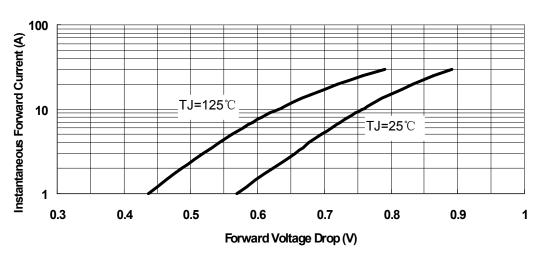


Fig.3-Typical Instantaneous Forward Voltage Characteristics

[•] http://www.smc-diodes.com - sales@ smc-diodes.com •

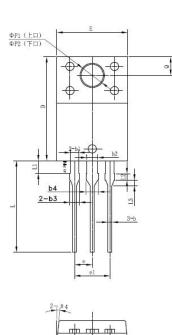


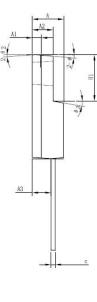
MBRF16100CT

Technical Data Data Sheet N0846, Rev. A



Mechanical Dimensions ITO-220AB





SYMBOL	Millimeters			
STWIDUL	MIN.	TYP.	MAX.	
A	4.30	4.50	4.70	
A1	1.10	1.30	1.50	
A2	2.80	3.00	3.20	
A3	2.50	2.70	2.90	
b	0.50	0.60	0.75	
b1	1.10	1.20	1.35	
b2	1.50	1.60	1.75	
b3	1.20	1.30	1.45	
b4	1.60	1.70	1.85	
С	0.50	0.60	0.75	
D	14.80	15.00	15.20	
E	9.96	10.16	10.36	
е		2.55		
e1		5.10		
H1	6.50	6.70	6.90	
L	12.70	13.20	13.70	
L1	1.60	1.80	2.00	
L2	0.80	1.00	1.20	
L3	0.60	0.80	1.00	
ΦΡ1(上口)	3.30	3.50	3.70	
ΦΡ2 (下口)	2.99	3.19	3.39	
Q	2.50	2.70	2.90	
Θ1		5°		
Θ2		4°		
Θ3		10°		
Θ4		5°		
Θ5		5°		

Marking Diagram



Where XXXXX is YYWWL

- MBR = Device Type
 - = Package type = Forward Current (16A)
 - = Reverse Voltage (100V)
 - = Configuration
 - = SSG

F 16

100

СТ

YΥ

L

WW

SSG

- = Year
- = Week

Cautions: Molding resin Epoxy resin UL:94V-0

Ordering Information

32mm

Tube Specification

7mm

530mm

Device	Package	Shipping
MBRF16100CT	ITO-220AB	50 pcs/ tube
	(Pb-Free)	50 pcs/ tube

For information on tape and reel specifications, including part orientation and tape sizes, please refer to our tape and reel packaging specification.

- China Germany Korea Singapore United States •
- http://www.smc-diodes.com sales@ smc-diodes.com •

⁼ Lot Number



Technical Data Data Sheet N0846, Rev. A

MBRF16100CT



DISCLAIMER:

1- The information given herein, including the specifications and dimensions, is subject to change without prior notice to improve product characteristics. Before ordering, purchasers are advised to contact the SMC - Sangdest Microelectronics (Nanjing) Co., Ltd sales department for the latest version of the datasheet(s).

2- In cases where extremely high reliability is required (such as use in nuclear power control, aerospace and aviation, traffic equipment, medical equipment, and safety equipment), safety should be ensured by using semiconductor devices that feature assured safety or by means of users' fail-safe precautions or other arrangement.

3- In no event shall SMC - Sangdest Microelectronics (Nanjing) Co., Ltd be liable for any damages that may result from an accident or any other cause during operation of the user's units according to the datasheet(s). SMC - Sangdest Microelectronics (Nanjing) Co., Ltd assumes no responsibility for any intellectual property claims or any other problems that may result from applications of information, products or circuits described in the datasheets.

4- In no event shall SMC - Sangdest Microelectronics (Nanjing) Co., Ltd be liable for any failure in a semiconductor device or any secondary damage resulting from use at a value exceeding the absolute maximum rating.

5- No license is granted by the datasheet(s) under any patents or other rights of any third party or SMC - Sangdest Microelectronics (Nanjing) Co., Ltd.

6- The datasheet(s) may not be reproduced or duplicated, in any form, in whole or part, without the expressed written permission of SMC - Sangdest Microelectronics (Nanjing) Co., Ltd.

7- The products (technologies) described in the datasheet(s) are not to be provided to any party whose purpose in their application will hinder maintenance of international peace and safety nor are they to be applied to that purpose by their direct purchasers or any third party. When exporting these products (technologies), the necessary procedures are to be taken in accordance with related laws and regulations.

http://www.smc-diodes.com - sales@ smc-diodes.com •